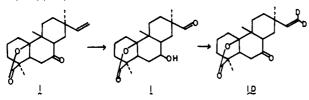
are observed from one sample to another. Critical assignments (vide supra) must be made with the use of added internal standards or other methods.

- (18) P. Diehl in "Nuclear Magnetic Resonance Spectroscopy of Nuclei Other than Protons", T. Axenrod and G. A. Webb, Ed., Wiley, New York, N.Y., 1974.
- (19) Synthesized by reduction of 1 with sodium borohydride to rosenololactone followed by oxidation to the noraldehyde i using osmium tetroxide-sodium periodate,²⁰ Wittig reaction with the ylide generated from methyl-[²H₃]triphenylphosphonium iodide,²¹ and Jones oxidation.



- (20) R. Pappo, D. S. Allen, R. U. Lemieux, and W. S. Johnson, J. Org. Chem., 21, 478 (1956).
- (21) D. Seyferth, W. B. Hughes, and J. K. Heeren, J. Am. Chem. Soc., 87, 2847 (1965).
- (22) Prepared by reaction of the noraldehyde i with the Wittig reagent formed by treatment of methylene triphenylphosphorane with 1 equiv of perdeuterioacetic acid and remetalation with *n*-butyllithium, followed by Jones oxidation of the resulting rosenololactone: **1E**, 35% *d*₀, 42% *d*₁, 23% *d*₂.
- (23) J. W. Cornforth, Chem. Soc. Rev., 2, 1 (1973).
- (24) Because the signals for H-16E and H-16Z are poorly resolved, as much as 20% syn component would not have been detected. For the moment we are assuming complete stereospecificity for the enzyme-catalyzed process. This point is currently under investigation.
- (25) Cf. F. G. Bordwell, Acc. Chem. Res., 3, 281 (1970)
- (26) (a) G. Stork and A. Kreft, J. Am. Chem. Soc., 99, 3850 (1977); G. Stork and W. N. White, *ibid.*, 75, 4119 (1953); 78, 4609 (1956). (b) G. Stork and A. F. Kreft, *ibid.*, 99, 3851 (1977).
- (27) S. Gotfredsen, J. P. Obrecht, and D. Arigoni, *Chimia*, **31** (2), 62 (1977). The authors have suggested a possible analogy between this S_Ni' cyclization and the biosynthesis of mono- and sesquiterpenes.
- (28) J. Martel, E. Toromanoff, J. Mathieu, and G. Nomine, *Tetrahedron Lett.*, 1491 (1972).
- (29) W. Drenth, Recl. Trav. Chim. Pays-Bas, 86, 318 (1967); R. L. Yates, N. D. Epiotis, and F. Bernardi, J. Am. Chem. Soc., 97, 6615 (1975).
- (30) This work was supported by the National Science Foundation (PCM 74-07924) and by a grant from the Eli Lilly Co. The Bruker HX 270 facility is supported by NIH Grant No. 1-P07-PR00798 from the Division of Research Resources.

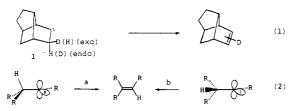
David E. Cane,* Pushpalatha P. N. Murthy

Department of Chemistry, Brown University Providence, Rhode Island 02912 Received September 12, 1977

4-*tert*-Butyl-2,2-dimethylcyclohexylidene. A Surprising Lack of Stereoselectivity in a 1,2-Hydrogen Shift to an Alkylcarbene

Sir:

Recently it was reported that the exo/endo-H migratory ratio in brexan-5-ylidene 1 was 138 (eq 1).¹ Examination of models indicates that 1 is sufficiently distorted so that the exo H is much closer to alignment with the empty p orbital on the carbene center than is the endo H. Thus the migratory ratio greatly favoring exo-H migration might be interpreted as an affirmation of a number of theoretical predictions which state that the hydrogen which migrates is that which aligns with the empty p orbital (eq 2, path a rather than b is favored).² Our

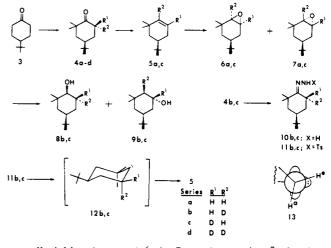


more recent work indicated, however, that cautious interpretations of the elegant experimental work of Nickon and his coworkers were in order, since, in an apparently unbiased³

bicyclo[2.2.1]carbene 2 (eq 3), the exo-H/endo-H preference was 13 (at 190 °C).⁴ Thus it might be that factors other than stereoelectronic control are operative in bicyclo[2.2.1]carbene systems.

To investigate stereoelectronic control of 1,2-H shifts in alkylcarbenes without the attendant ambiguities described above, we chose the substituted cyclohexylidene 12 as the reactive intermediate to be studied. Inspection of a Dreiding model of 12 indicates that this conformationally rigid carbene⁵ has the axial hydrogen atom (H^a) ~10° away from alignment with the empty orbital and the equatorial hydrogen (H^e) is ~10° away from alignment with the sp² orbital as shown by the Newman projection 13. Thus this system appeared to be an excellent choice to probe the question of stereoelectronic control of 1,2-H shifts in alkylcarbenes.

The synthesis of the carbene precursors 11 began with 4tert-butylcyclohexanone (3), which was converted in 40%



overall yield to ketone $4a^6$ via Coates' procedure⁷ of reduction-alkylation of the *n*-butylthiomethylene derivative of $3.^8$ Olefin $5a^9$ was obtained in 65% overall yield from 4a by the thermolysis (525 °C) of a pentane solution of the acetates of the alcohols derived from the LiAlH₄ reduction of 4a. Epoxidation of **5a** with MCPBA in chloroform solution gave a 1:4 mixture of cis and trans epoxides 6a and 7a (85%), which was reduced with $LiAlD_4/AlCl_3$ (2.5/l mol ratio)¹⁰ in ether to give alcohols 8b and 9b in quantitative yield. Alcohol 8b⁶ was obtained pure (41% from the epoxides) by careful fractional crystallizations from hexane of the *p*-nitrobenzoates of **8b** and 9b, followed by hydrolysis (KOH/MeOH). Brown oxidation¹¹ of **8b** gave **4b** (83%), with $d_0:d_1:d_2 = 2:98:0.^{12a}$ Ketone **4a** was converted to 4d ($d_0:d_1:d_2 = 1:5:94$) by a series of exchange reactions using $DO^{-}/D_2O/THF$, and 4d was then transformed into 4c $(d_0:d_1:d_2 = 5:95:0)^{12b}$ through the above-described series of reactions, except that the epoxides 6c and 7c were opened by $LiAlH_4/AlCl_3$.

Our attempts to generate **11b** and **11c** by reaction of ketones **4b** and **4c** with *p*-toluenesulfonyl hydrazide were thwarted because all such reactions, under a variety of conditions, led to extensive loss of deuterium.¹³ We discovered, however, that reaction of **4b** and **4c** with distilled, anhydrous hydrazine¹⁴ in refluxing methanol for 18 h gave hydrazones **10b** and **10c** (70%) with no exchange. Treatment of **10b** with 1 equiv of *n*-BuLi in ether at -78 °C and then addition of the resulting solution to tosyl chloride (1.4 equiv) in THF at -78 °C gave a mixture containing two major components, one of which was

Table I. Relative Yields of Olefins via the Bamford-Stevens Route from Ketones 4b,c^a

Starting ketone	Relative yields olefins ^b			Migratory
	5a	5b	5c	ratio of a/e
4b (D ^a)	7.1¢	41.3	51.6	0.80 (D/H) ^e
4c (D ^e)	5.2 <i>d</i>	25.0	69.8	2.8 (H/D)

^a Results tabulated are averages of at least two duplicate runs which agreed to better than 5% of the value being determined. ^b The ratio of 5a/(5b + 5c) was determined mass spectrometrically. The ratio of 5b/5c was determined by ¹H NMR (100 MHz); see ref 15. ^c This value corresponds to 5% H/D exchange from 4b. d This value corresponds to 0% H/D exchange from 4c. ^e This value was obtained in both the absence and presence of 8 equiv of TMEDA in the thermolysis of the lithium salt of the tosyl hydrazone.

11b (\sim 70%) and the other which we suspect to be the bis(tosyl)hydrazone derivative. Rapid chromatography on silica gel (contact time ~ 5 min) gave the pure tosylhydrazone (70%), but with $\sim 20\%$ H-D exchange. Because of this exchange problem, we carried out the Bamford-Stevens reaction on the above-described mixture by adding a second equivalent of *n*-BuLi at -78 °C. The resulting solution was warmed to room temperature, concentrated, and evacuated at 40 °C (10 μ). The solid residue was suspended in dry, degassed cyclohexane and rapidly heated to 155 °C by immersing a sealed tube containing the mixture in an oil bath. The decomposition was complete in 5 min. A simple aqueous extraction, followed by removal of the cyclohexane and chromatography on alumina (pentane), gave a mixture of 5a-c in yields of 40-50%. Table I shows the relative yields of the olefins which were arrived at mass spectrometrically and by ¹H NMR.¹⁵ A similar sequence of steps starting with 4c gave the data also shown in Table L^{16}

The data in Table I can now be used to determine the H^a/H^e migratory ratio, assuming that the deuterium isotope effect is the same for both axial and equatorial positions.^{17,18} This leads to an isotope effect of 1.9 and a surprisingly small migratory ratio, H^a/H^e of 1.5. To test whether or not equilibration between a chair and twist-boat conformation might be the cause of the low selectivity, we used ketone 4a as a model for 12. We established that the ¹H NMR spectrum of 4a was invariant from -70-110 °C (the temperature at which the Bamford-Stevens reaction is relatively rapid), indicating a single major (chair) conformer.¹⁹ Control experiments which involved partial decompositions of the lithium salts of 11b and 11c established that these did not interconvert, as would be expected.

These data thus show minimal stereoselectivity in 1,2-H shifts in alkylcarbenes. It is interesting to note also that these results agree with the results of Seghers and Shechter²¹ for 1.2-phenyl migration to a cyclohexylidene center but do not coincide with the least motion calculations carried out recently, in which there was "an overwhelming preference" 2g for axial H migration in cyclohexylidene. We have investigated these rearrangements using semiempirical molecular orbital methods and the results are described in the following paper.

Acknowledgment. Grateful acknowledgment is made to the Robert A. Welch Foundation (F-573) for support of this work.

References and Notes

- A. Nickon, F. Huang, R. Weglein, K. Matsuo, and H. Yagi, J. Am. Chem. Soc., (1)96, 5264 (1974). (a) R. Hoffmann, G. D. Zeiss, and G. W. Van Dine, J. Am. Chem. Soc., 90,
- (2)(a) R. Hoffmann, G. D. Zeiss, and G. W. Van Dine, J. Am. Chem. Soc., 90, 1485 (1968);
 (b) H. E. Zimmerman, Acc. Chem. Res., 5, 393 (1972);
 (c) O. S. Tee and K. Yates, J. Am. Chem. Soc., 94, 3074 (1972);
 (d) N. Bodor and M. J. S. Dewar, *ibid.*, 94, 9103 (1972);
 (e) J. A. Altmann, I. G. Csizmadia, and K. Yates, *ibid.*, 95, 4196 (1974);
 (f) J. A. Altmann, I. G. Csizmadia, and K. Yates, *ibid.*, 97, 5217 (1975);
 (g) J. A. Altmann, O. S. Tee, and K. Yates, *ibid.*, 98, 7132 (1976);
 (h) P. P. Gaspar and G. S. Hammond in "Carbenes",

Vol. 2, R. A. Moss and M. Jones, Jr., Ed., Wiley-Interscience, New York, N.Y., 1975, pp 282-287.

- (3) By "unbiased" we mean that, from inspection of Drieding models, the exo and endo hydrogen atoms adjacent to the carbene center have equal pur-
- chase on the empty p orbital. (4) (a) E. P. Kyba and C. W. Hudson, J. Am. Chem. Soc., **98**, 5696 (1976); (b) . P. Kyba and C. W. Hudson, J. Org. Chem., 42, 1935 (1977).
- (5) Conformationally mobile systems have been used to probe the question at hand: Y. Yamamoto and I. Moritani, Tetrahedron, 26, 1235 (1970).
- (6) J.-C. Richer and G. Perrault, Can. J. Chem., 43, 18 (1965).
- R. M. Coates and R. L. Sowerby, J. Am. Chem. Soc., 93, 1027 (1971)
- (8) All new compounds gave satisfactory spectroscopic and analytical data

- (10) J.-C. Richer and P. Bélanger, *Can. J. Chem.*, **42**, 2398 (1964). (10) B. Rickborn and J. Quartucci, *J. Org. Chem.*, **29**, 3186 (1964). (11) H. C. Brown, C. P. Garg, and K.-T. Liu, *J. Org. Chem.*, **36**, 387 (1971). (12) (a) LIS NMR studies revealed only the H^e resonance within the limits of the limit
- detection (<4% Ha). (b) Similar studies of 4c revealed <6% He resonance.
- (13) Even under strictly aprotic conditions (aside from the reagents) such as anhydrous THF, deuterium loss was extensive (~75%). It also noted that recovered ketone, in a reaction terminated prior to completion, had not lost deuterium.
- (14) Anhydrous hydrazine stored over potassium hydroxide pellets led to ~20 % exchange, and thus storage over KOH was avoided.
- (15) At 100 MHz in deuteriochloroform solution, the olefinic protons in 5a exhibited an AB quartet centered at δ 5.49 ($J_{AB} = 10.0$ Hz, $\nu_{AB} = 15.6$ Hz), motive an AB quarter centered at 0.33 (A_{AB} = 10.511, A_{B} = 0.25, A_{AD} = 0.40, with the downfield doublet (A_{C} = 4.9 Hz, J_{AD} = 1.9 Hz) owing to coupling with the pseudoaxial and equatorial protons of the methylene unit α to the double bond. The upfield doublet (R^2) was broadened into narrow, ill-resolved multiplets. The determination of the ratio of **5b** to **5c** involved planimetric integrations of multiple scans at a sweep width of 250 Hz of the A and B portions of the above-described AB quartet. Subtraction from each portion of the amount of d_0 (5a) present (determined by mass spectrum) then led directly to the ratio of 5b to 5c.
- (16) It should be noted that the Bamford-Stevens reaction carried out on the partially exchanged 11b or 11c isolated by rapid column chromatography gave results essentially the same as those in Table I, but with greater uncertainty, since a d_0/d_1 ratio of 20/80 corresponds to d_0 (which has two olefinic protons) contributing 33 % of the absorption in the olefinic region in the NMR. Since this must be subtracted to obtain the absorption due to d1 material, an appreciable uncertainty arises in the derived migratory aptitudes.
- (17) If x = deuterium isotope effect and y = the migratory ratio of H^a/H^e, then from the last column the following equations can be derived: xy = 2.8 and y/x = 0.8. This leads to x = 1.9 and y = 1.5.
- Although the assumption of the same isotope effect is not necessarily valid, (18) the difference between isotope effects would be expected to be small: V. J. Shiner, Jr., and J. G. Jewett, J. Am. Chem. Soc., **86**, 945 (1964).
- (19) In acetone- d_6 at 100 MHz, the α -axial proton (R² in 4a) is sufficiently deshielded to be observed cleanly: δ 2.61 (d of d of d, $J_{\text{gem}} = 14.3 \text{ Hz}$, $J_{\text{a-a}}$ analog to base vote to the spectra of 4b and 4c. These coupling constants are in excellent agreement with those determined for the analogous protons in 3,20 indicating that the gem-dimethyl groups at the 2 position in 4 do not appreciably change the conformation of 4 relative to 3.
- (20) K. L. Servis, D. J. Bowler, and C. Ishii, J. Am. Chem. Soc., 97, 73 (1975).
- (21) L. Seghers and H. Shechter, Tetrahedron Lett., 1943 (1976).

Evan P. Kyba,* A. Meredith John

Department of Chemistry, The University of Texas at Austin Austin, Texas 78712

Received April 18, 1977

Masked Stereoelectronic Control of 1,2-Hydrogen Shifts to an Alkylcarbene Center. A MINDO/3 and MNDO Study

Sir:

Recently we reported that little stereoelectronic control of 1.2-H shifts to a carbene center was apparent in the cyclohexylidene system 1.¹ This, and also the results of Seghers and



Shechter,² appeared to sharply contradict the theoretical considerations of a number of groups,³ who stated that axial or axial-like (i.e., toward the empty orbital) migration should